TT 820 .W6







WILSON ORIGINAL LACE BOOK





THE WILSON ORIGINAL LACE BOOK

WITH HALF-TONE ILLUSTRATIONS

Moon, Ray head,

COMPLETE INSTRUCTIONS
FOR THE REPRODUCTION
OF EACH DESIGN

PUBLISHED AND COPYRIGHTED

BY MISS RAY L. WILSON PHILADELPHIA, PA.

1820

INTRODUCTION

It is the purpose of this book to bring to those who are already familiar with crocheting my very beautiful and original designs in Hand Knit Laces, and trust they may find them pleasing and interesting.

Any lady, however inexperienced, can easily reproduce any of the patterns by giving close attention to the printed instructions on the following pages.

Nothing is as interesting and pleasing and affords greater pleasure than the needle. My time in needlework is more pleasure to me than a trip to the park or reading a novel.

It is my intention to make every endeavor to give all lovers of knitting the best and most useful patterns that can be conceived.


MISS RAY L. WILSON.

DOUBLE SHELL POINT LACE

Make a chain 12 stitches.

1st row—3 double crochets in 5th stitch of chain, 1 chain, 3 double crochets in same stitch, 2 chains, 2 chains, skip 2 stitches, double crochet in next stitch, 2 chains, skip 2 stitches, double crochet in next stitch, turn.

2nd row—5 chains, double crochet in double crochet, 2 chains, skip 2 stitches, double crochet in next 3 stitches, 3 double crochets



in shell, 1 chain, 3 double crochets in same stitch, double crochet over 3 chains, turn.

3rd row—3 chains, shell in shell, double crochet in next 6 stitches, making 9 double crochets in all, 2 chains, skip 2 stitches, double crochet in double crochet, 2 chains, double crochet in 3rd stitch of 5 chains, turn.

4th row—5 chains, double crochet in double crochet, 2 chains, skip 2 stitches, double crochet in next 9 stitches, and 3 double crochets in shell, making 12 in all, 1 chain, 3 double crochets in same stitch, double crochet over 3 chains, turn.

5th row-3 chains, shell in shell, double crochet in 3rd, 6th, 9th

and 12th stitches of previous row, with 2 chains between each double crochet.

6th row—Same as 5th row, double crochet in next 3 stitches, shell in shell, double crochet over 3 chains, turn.

7th row—3 chains, shell in shell, double crochet in next 6 stitches, making 9 in all, 2 chains, skip 2 stitches, double crochet in next stitch, 2 chains, skip 2 stitches, double crochet in 3rd stitch of 5 chains, turn.

8th row—5 chains, double crochet in double crochet, 2 chains, skip 2 stitches, double crochet in next 9 stitches, and 3 in shell, making 12 in all, 1 chain, 3 double crochets in same stitch, double crochet over 3 chains, turn.

LOT LACE

Make a chain of 27 stitches.

3 rows-9 holes, 1 stitch between each double.

4th row-2 holes, 16 double crochets, 2 holes.

5th row—2 holes, 4 double crochets, 6 holes.

6th and 7th rows are alike.

8th row—2 holes, 7 double crochets, 5 holes.

9th, 10th and 11th rows—9 holes.

12th row—2 holes, 16 double crochets, 2 holes.

13th row—2 holes, 4 double crochets, 3 holes, 4 double crochets, 2 holes.

14th and 15th rows like 13th row.

16th row—2 holes, 16 double crochets, 2 holes.

17th, 18th and 19th rows-9 holes.

20th row—5 holes, 7 double crochets. 2 holes.

21st row-2 holes, 4 double crochets, 6 holes.

22nd row—Same as preceding row.

23rd row—2 holes, 16 double crochets, 2 holes.


24th and 25th rows—same as 21st row.

26th row—5 holes, 7 double crochets, 2 holes.

27th, 28th and 29th rows-9 holes.

30th row-begins the next word Lot.





POINT LACE

Make a chain of 9 stitches.

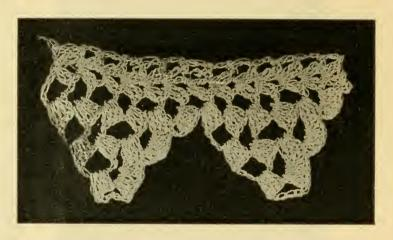
1st row—2 double crochets in 6th stitch of chain, 1 chain, 2 double crochets in same stitch, double crochet in last stitch of chain, turn.

2nd row—3 chains, shell in shell, 2 chains, 4 double crochets over 5 chains, turn.

3rd row—5 chains, 4 double crochets over 2 chains, 2 chains, shell in shell, double crochet over 3 chains, turn.

4th row—3 chains, shell in shell, 4 double crochets over 2 chains, 2 chains, 2 chains, 4 double crochets over 2 chains, turn.

5th row-5 chains, 4 double crochets over 2 chains, 2 chains, 4



double crochets over 2 chains, 2 chains, shell in shell, double crochet over 3 chains, turn.


6th row—3 chains, shell in shell, 2 chains, 4 double crochets over 2 chains, repeat 2 more times, turn.

7th row—5 chains, 5 double crochets over 2 chains, fasten in top of 3rd double of previous row, 5 double crochets over 2 chains, fasten the same way, 5 double crochets over 2 chains, 2 chains, shell in shell, double crochet over 3 chains, turn.

8th row—3 chains, shell in shell, 2 chains, 4 double crochets over 2 chains.

9th row—5 chains, 4 double crochets over 2 chains, 2 chains, shell in shell, double crochet over 3 chains, turn. This begins the and point.

LO LACE



Make a chain of 25 stitches.

Three rows of thirteen holes.

4th row—3 holes, 19 double crochets, 3 holes.

5th row—7 holes, 4 double crochet, 3 holes.

6th, 7th and 8th rows are alike.

9th row—3 holes, 7 double crochets, 6 holes.

10th, 11th and 12th rows—13 holes.

13th row—3 holes, 19 double crochets, 3 holes.

14th row—3 holes, 4 double crochets, 4 holes, 4 double crochets, 3 holes.

15th and 16th rows are alike.

17th row—3 holes, 19 double crochets, 3 holes.

18th, 19th and 20th rows-13 holes.

21st row—3 holes, 4 double crochets, forming a period, 9 holes.


22d row-Begins the word again.

SCALLOP LACE

Make a chain of 25 stitches.

1st row—Double crochet in 4 stitches of chain, double crochet in next 3 stitches, 2 chains, skip 2 stitches, repeat 2 more times, double crochet in next 3 stitches, 2 chains, skip 2 stitches, repeat 2 more times, 5 chains, fasten in last stitch of chain, turn.

2nd row—9 double crochets over 5 chains, double crochet in double, 2 chains, skip 2 stitches, repeat 1 more, double crochet in



next 9 stitches, 2 chains, skip 2 stitches, repeat 1 more, double crochet in next 3 stitches, turn.

3rd row—3 chains, double crochet in next 3 stitches, 2 chains, skip 2 stitches, double crochet in next 15 stitches, 2 chains, skip 2 stitches, double crochet in double crochet, 5 chains, fasten in 3rd double of scallop, turn.


4th row—9 double crochets over 5 chains, double crochet in next 24 stitches, turn.

5th row—3 chains, double crochet in next 3 stitches, 2 chains, skip 2 stitches, double crochet in next 15 stitches, 2 chains, skip 2 stitches, double crochet in double crochet, 5 chains, fasten in 3rd double of scallop, turn.

6th row—9 double crochets over 5 chains, 2 chains, skip 2 stitches, double crochet in next stitch, 2 chains, skip 2 stitches, double crochet in next 9 stitches, 2 chains, skip 2 stitches, double crochet in next stitch, 2 chains, double crochet in next 4 stitches, turn.

7th row—3 chains, double crochet in next 3 stitches, 2 chains, skip 2 stitches, repeat 2 more times, double crochet in next 3 stitches, 2 chains, skip 2 stitches, repeat 2 more times, 5 chains, fasten in 3 double of scallop, turn.

8th row—9 double crochets, over 5 chains, double crochet in double crochet, 2 chains, skip 2 stitches, repeat 1 more, double crochet in next 9 stitches, 2 chains, skip 2 stitches, double crochet in double crochet, 2 chains, skip 2 stitches, double crochet in next 4 stitches, turn.



SHELL SCOLLOP LACE

Make a chain the required length.

1st row—1 double crochet in 6th stitch of chain, 1 chain, skip 1 stitch, double crochet in next stitch, repeat the entire length, turn.

2nd row—5 chains, fasten in top of double crochet, continue throughout the row, turn.

3rd row—7 single crochets over 5 chains, continue throughout the row, fastening in top of double crochets, turn.


4th row—5 chains, fasten in top of single crochet, 5 chains, continue throughout the row, turn.

5th row—7 single crochets over 5 chains, continue throughout the row, turn. If made full it forms a ruffle. It may also be made deeper if desired.

ALTERNATE LACE

Make a chain of 35 stitches.

1st row—Double crochet in 6th stitch of chain, 2 chains, skip 2 stitches, double crochet in 9th stitch of chain, 2 chains, skip 2 stitches, double crochet in 12th stitch of chain, double crochet in next 2 stitches, 2 chains, skip 2 stitches, double crochet in next 3



stitches, 2 chains, skip 2 stitches, double crochet in next 3 stitches, 2 chains, skip 2 stitches, double crochet in next stitch repeat 2 more times turn.

2nd row—5 chains, double crochet in double crochet, 2 chains, skip 2 stitches, repeat 2 more times, double crochet in the next 3 stitches, 2 chains, skip 2 stitches, double crochet in the next 3 stitches, 2 chains, skip 2 stitches, double crochet in the next 3 stitches, 2 chains, skip 2 stitches, double crochet in the next 3

stitches, 2 chains, skip 2 stitches, double crochet in next stitch, repeat 2 more times, turn.

3rd row—5 chains, double crochet in double crochet, 2 chains, skip 2 stitches, double crochet in double crochet, 2 chains, skip 2 stitches, double crochet in double crochet, 2 chains, skip 2 stitches, double crochet in the 3 stitches, 2 chains, skip 2 stitches, double crochet in the next 3 stitches, 2 chains, skip 2 stitches, double crochet in the next 3 stitches, 2 chains, skip 2 stitches, double crochet in the next 3 stitches, 2 chains, skip 2 stitches, double crochet in double crochet, repeat 2 more times, turn.

4th row—5 chains, double crochet in double crochet, 2 chains, skip 2 stitches, double crochet in double crochet, 2 chains, skip 2 stitches, double crochet in next 3 stitches, 2 chains, skip 2 stitches, double crochet in next 10 stitches, 2 chains, skip 2 stitches, double crochet in next 3 stitches, 2 chains, skip 2 stitches, double crochet in double crochet, repeat 2 more times, turn.

5th row—Same as the 4th row, turn.

6th row—5 chains, double crochet in double crochet, 2 chains, skip 2 stitches, double crochet in next 3 stitches, 2 chains, skip 2 stitches, double crochet in next 3 stitches, 2 chains, skip 2 stitches, double crochet in next 3 stitches, 2 chains, skip 2 stitches, double crochet in next 3 stitches, 2 chains, skip 2 stitches, double crochet in next 3 stitches, 2 chains, skip 2 stitches, double crochet in next 3 stitches, 2 chains, double crochet in double crochet, repeat 2 more times, make the required length first, as the scallop is made last, of 9 double crochets fastened in every other hole.

PEARL LACE

Make a chain of 25 stitches.


1st row—Double crochet in 6th stitch of chain, 2 chains, skip 2 stitches, double crochet in next stitch, repeat 2 more times, double crochet in the next 3 stitches, making 4 in all, 2 chains, skip 2 stitches, double crochet in next stitch, repeat 3 times more, turn.

2nd row—5 chains, double crochet in double crochet, repeat 2 more times, double crochet in next 10 stitches, 2 chains, skip 2 stitches, double crochet in double crochet, repeat 2 more times, turn.

3rd row—5 chains, double crochet in double crochet, repeat 1 more, double crochet in next 7 stitches, 2 chains, skip 2 stitches, double crochet in next 7 stitches, 2 chains, skip 2 stitches, repeat 1 more, turn.

4th row—5 chains, double crochet in double crochet, repeat 2 more times, double crochet in next 10 stitches, 2 chains, skip 2 stitches, double crochet in next stitch, repeat 2 more times, 7 chains, fasten in 2nd double crochet from one just made, turn.

5th row—16 double crochets over 7 chains, double crochet in double crochet, 2 chains, skip 2 stitches, double crochet in double crochet, repeat 3 more times, double crochet in next 3 stitches,




making 4 in all, 2 chains, skip 2 stitches, double crochet in next stitch, repeat 3 more times, turn.

6th row—5 chains, double crochet in double crochet, 2 chains, skip 2 stitches, double crochet in double crochet, repeat 7 more times, making 9 holes in all, double crochet in double crochet, 1 chain, 2 double crochets between the next 4 double crochets, repeat 3 more times, 2 chains, 2 double crochets in the same stitch, making 4 double crochets and 1 chain in center of 16 double crochets,

2 chains, 2 double crochets between next 4 stitches, repeat 2 more times, turn.

7th row—5 double crochets over 2 chains, fasten in double crochet, repeat 6 times, making 7 scallops in all, double crochet in double, 2 chains, skip 2 stitches, repeat 3 more times, double crochet in next 4 stitches, 2 chains, skip 2 stitches, repeat 3 more times, turn.

RUFFLE LACE



Make a chain of 9 stitches.

1st row—3 double crochets in 6th stitch of chain, 1 chain, 3 more double crochets in same stitch, 1 double crochet in next stitch, turn.

2nd row—3 chains, shell in shell, 2 double crochets over 5 chains, 1 chain, 2 double crochets in same place, repeat 2 more times, making 8 double crochets and 4 holes for scallops, turn.

3rd row—5 single crochets over 1 chain, fasten in top of double crochet, repeat 3 more times, 5 chains, shell in shell, double crochet over 3 chains, turn.

4th row—3 chains, shell in shell, 8 double crochets over 5 chains, with 1 chain, between each 2 doubles, as previous scallop, fasten in 3rd stitch of scallop, turn.


5th row—5 single crochets over 1 chain, repeat 3 more times. This forms a ruffle by adding more holes and doubles, or flat by making less.

SQUARE CENTRE LACE

Make a chain of 25 stitches.

1st row—Double crochet in 4th stitch of chain, double crochet in next 3 stitches, skip 2 stitches, 2 chains, double crochet in next 9 stitches, skip 2 stitches, 2 chains, double crochet in next 4 stitches, 5 chains, fasten in last stitch of chain, turn.

2nd row—9 single crochets, over 5 chains, double crochet in next 4 stitches, skip 2 stitches, 2 chains, double crochet in next 3 stitches, skip 2 stitches, 2 chains, double crochet in next 3 stitches,



skip 2 stitches, 2 chains, double crochet in next 4 stitches, turn.

3rd row—3 chains, double crochet in next 3 stitches, skip 2 stitches, 2 chains, double crochet in next 9 stitches, skip 2 stitches, 2 chains, double crochet in next 4 stitches, 5 chains, fasten in last single crochet, turn.


4th row—9 single crochets over 5 chains, double crochet in next 4 stitches, skip 2 stitches, 2 chains, repeat 4 more times, double crochet in next 4 stitches, turn.

5th row—3 chains, double crochet in next 3 stitches, skip 2 stitches, 2 chains, double crochet in next 9 stitches, skip 2 stitches, 2 chains, double crochet in next 4 stitches, 5 chains, fasten in last single crochet, turn.

6th row—9 single crochets over 5 chains, double crochets in next 4 stitches, skip 2 stitches, 2 chains, double crochet in next 3 stitches, skip 2 stitches, 2 chains, double crochet in next 3 stitches, skip 2 stitches, 2 chains, double crochet in next 4 stitches, turn.

7th row—3 chains, double crochet in next 3 stitches, skip 2 stitches, 2 chains, double crochet in next 9 stitches, skip 2 stitches, 2 chains, double crochet in next 4 stitches, 5 chains, fasten in last single crochet, turn.

8th row—9 single crochets over 5 chains, double crochet in next 4 stitches, skip 2 stitches, 2 chains, repeat 4 more times, double crochet in next 4 stitches.



BLOCK LACE

Make a chain of 35 stitches.

1st row—1 double crochet in the 6th stitch of chain, 2 chains, skip 2 stitches, double crochet in 9th stitch of chain, repeat 2 more times, double crochet in each of the next 4 stitches, 2 chains, skip 2 stitches, double crochet in next stitch, repeat 3 more times, 5 chains, fasten in last stitch of chain, turn.

2nd row—9 double crochets over 5 chains, 1 double crochet in double crochet, 2 chains, skip 2 stitches, double crochet in double crochet, repeat 2 more times, double crochet in next 4 stitches, 2 chains, double crochet in next 4 stitches, 2 chains, skip 2 stitches, double crochet in double crochet, repeat 2 more times, turn.


3rd row—5 chains, double crochet in double crochet, 2 chains, skip 2 stitches, double crochet in double crochet, repeat 2 more times, 4 double crochets in next 4 stitches, 2 chains, skip 2 stitches, double crochet in double crochet, repeat 3 more times, 5 chains, fasten in 3rd double crochet of scallop, 4th row, 9 double crochets ever 5 chains, double crochet in next double crochet, 2 chains, skip 2 stitches, double crochet in double crochet, repeat 8 times more, making 9 holes in all; begin the next design as the first.

BLOCK INSERTION

Make a chain of 15 stitches.

1st row—1 double crochet in 6th stitch of chain, 2 chains, skip 2 stitches, double crochet in next 4 stitches, 2 chains, skip 2 stiches, double crochet in 3rd stitch, 2 chains, skip 2 stitches, double crochet in 3rd stitch, turn.

2nd row—5 chains, double crochet in double crochet, 1 double crochet in next 3 stitches, 2 chains, 2 double crochets in next 4 stitches, 2 chains, skip 2 stitches, 1 double crochet in 3rd stitch of 5 chains, turn.



3rd row—5 chains, 1 double crochet in double crochet, 2 chains, double crochet in double crochet, repeat 3 times more, 2 chains, skip 2 stitches, double crochet in double crochet, 2 chains, skip 2 stitches, double crochet in 3rd stitch of 5 chains, turn.

4th row—5 chains, double crochet in double crochet, 2 chains, skip 2 stitches, 1 double crochet in double crochet, repeat 3 more times, 2 chains, skip 2 stitches, double crochet in double crochet, 2 chains, skip 2 stitches, double crochet in 3rd stitch of 5 chains, turn.

5th row—5 chains, 1 double crochet in double crochet, 2 chains, double crochet in each of the next 4 stitches, 2 chains, skip 2 stitches, double crochet in next 4 stitches, 2 chains, double crochet in 3rd stitch of 5 chains, turn.

6th row—5 chains, 1 double crochet in double crochet, 2 chains, skip 2 stitches, 1 double crochet in next 4 stitches, 2 chains, skip 2 stitches, 1 double crochet in double crochet, 2 chains, skip 2 stitches, 1 double crochet in 3rd stitch of 5 chains, turn.


DIAMOND INSERTION

Make a chain of 18 stitches.

1st row—Double crochet in 6th stitch of chain, skip 2 stitches, 2 chains, double crochet in next 2 stitches, 2 chains, skip 2 stitches, double crochet in next stitches, 2 chains, skip 2 stitches, double crochet in 3rd stitch of 5 chains, turn.

2nd row—5 chains, double crochet in double crochet, 2 chains, skip 2 stitches, 3 double crochets in next 2 stitches, 2 chains, skip 2 stitches, double crochet in double crochet, 2 chains, skip 2 stitches, double crochet in 3rd stitch of 5 chains, turn.

3rd row—5 chains, double crochet in double crochet, skip 1 stitch, 5 double crochets in 3 double crochets, skip 1 stitch, double



crochet in double crochet, 2 chains, double crochet in 3rd stitch of 5 chains, turn.

4th row—5 chains, double crochet in next 9 stitches, 2 chains, double crochet in 3rd stitch of 5 chains, turn.

5th row—5 chains, skip 2 stitches, 2 chains, double crochet in next 5 stitches, skip 2 stitches, 2 chains, double crochet in double crochet, skip 2 stitches, 2 chains, double crochet in 3rd stitch of 5 chains, turn.

6th row—5 chains, double crochet in double crochet, skip 2 stitches, 2 chains, 3 double crochets in 5 double crochets, skip 2 stitches, 2 chains, double crochet in double crochet, skip 2 stitches, 2 chains, double crochet in 3rd stitch of 5 chains, turn.

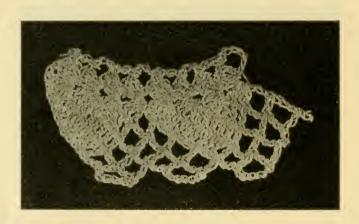
7th row—5 chains, double crochet in double crochet, skip 2 stitches, 2 chains, 2 double crochets in center of 3 double crochets, skip 2 stitches, 2 chains, double crochet in double crochet, skip 2 stitches, 2 chains, double crochet in 3rd stitch of 5 chains, turn.

SHELL POINT LACE

Make a chain of 15 stitches.

1st row—3 double crochets in 4th stitch of chain, chain 1, 3 double crochets in the same stitch, fasten in the 4th stitch from shell, 3 chains, skip 3 stitches, 3 double crochets in next stitch, 1 chain, 3 double crochets in the same stitch, 2 chains, skip 2 stitches, 1 double crochet in 3rd stitch of chain, turn.

2nd row—5 single crochets over 2 chains, 1 chain, shell in shell, fasten in last double of shell of previous row, 3 chains, shell in shell, 1 double crochet over 3 chains, turn.



3rd row—3 chains, shell in shell, fasten in last double of shell of previous row, 3 chains, shell in shell, 2 chains, skip 2 stitches, 1 double crochet in last double of shell, 2 chains, skip 5 single crochets over 2 chains, 1 double crochet in last single crochet, turn.

4th row—5 single crochets over 2 chains, fasten in double crochet, 5 single crochets over next 2 chains, 1 chain, shell in shell, shell in shell, fasten in last double of shell, 3 chains shell in shell, 1 double crochet over 3 chains, turn.

5th row—3 chains, shell in shell, fasten in last double of shell, 3 chains, shell in shell, 2 chains, 1 double crochet in last double of shell, 2 chains, double crochet in double crochet, 2 chains, double crochet in last single crochet, turn.

6th row-5 single crochets over 2 chains, fasten in double

VS 152

crochet, 5 single crochets over next 2 chains, fasten in double crochet, 5 single crochets over next 2 chains, 1 chain, shell in shell, fasten in last double of shell, 3 chains, shell in shell, 1 double crochet over 3 chains, turn.

7th row—3 chains, shell in shell, fasten in last double of shell, 3 chains, shell in shell, 2 chains, double crochet in double crochet, 2 chains, double crochet in double crochet, 2 chains, double crochet in double crochet, 2 chains, double crochet in last single crochet, turn.

8th row—5 single crochets over 2 chains, fasten in double crochet, 5 single crochets over 2 chains, fasten in double crochet, 5 single crochets over 2 chains, fasten in double crochet, 5 single crochets over 2 chains, 1 chain, shell in shell, fasten in last double of shell, 3 chains, shell in shell 1 double crochet over 3 chains, turn; repeat from the beginning.

TERMS USED IN CROCHETING

Ch., chain; cl., chain of loops, one after another; sl.-st., slip-stitch, a tight joining stitch; s. c., single crochet.

Ch., chain; s.-l., slip-stitch; s. c., single crochet; d. c., double crochet; t. c., treble crochet; s. t. c., short treble crochet; d. t. c., double treble crochet; t. t. c., triple treble crochet; k.-st., knot-stitch.

Chain a number of stitches at a foundation of beginning the work.

Slip-stitch—A joining or fastening stitch preventing raveling.

Single Crochet—Hook through work, thread over and draw through, stitch on hook at the same time.

Double crochet—Hook through work, thread once and draw through; repeat and draw through, two stitches on needle.

Treble Crochet—Thread over hook in work, repeat thread over needle, draw through two, repeat and draw through two again.

Short Stitch Treble Crochet—Thread over hook in work, same as treble, only thread is drawn through three stitches at once.





ICE CREAM

DELICIOUS - NUTRITIOUS

Ninth and Cumberland Streets
Philadelphia











