

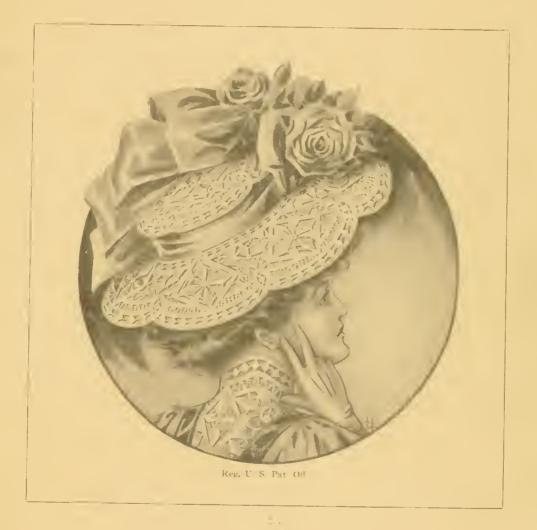
1

10,

# MEDICI LACE

#### AND THE

#### ART OF MAKING IT



BY

LOUISE W. PORTIER

PRICE :: :: TEN CENTS

Q-15det



1

3

Copyright 1908, by Bernhard Ulmann & Co



.



MARIE DE MEDICI, QUEEN OF FRANCE.

**I N** 

ACE always has been one of the highest means of expression for the beautiful and artistic. The splendor of design, the wealth of ingenuity, the careful, painstaking effort put into them, all contributed to place the old classic laces among the choicest products of art, well worthy to be classed with the best in painting, sculpture, and the other fine arts.

The art of making laces first achieved a high state of development in the fifteenth and sixteenth centuries, and in our museums still may be seen many specimens exemplifying the perfection of the art of mediaeval days. Then lace was a treasure possessed only by kings, princes, and those of great wealth. Today the humblest person finds it available, but the laces at her command are mostly machine made, imitations of and vastly inferior to the real laces, which, because of the immense cost and difficulty of their production, still are beyond the purse of ordinary mortals.

This cost and difficulty modern invention is continually endeavoring to overcome. Every effort is put forth to devise ways by which the ambitious modern woman may duplicate the classic laces, like women of old putting into them her own handiwork and individual touch, but with a moderate outlay of time and money. The efforts have resulted in the semi-real laces; as, for instance, the Renaissance or Battenberg lace, which was so universally popular for some years, and still continues in favor.

Yet Battenberg lace attempts only to approach some of the less perfect and attractive old originals, like the Point de Milan. Today lacemaking has advanced beyond that point, so that now all may make for themselves almost exact duplicates of some of the finest laces in existence—the Venetian Point, known as Reticella, Gothic Point, and Punto Tagliato Laces.


This new lace is called Medici\* (pronounced Maydidshee), after the Medici princes, the art loving rulers of Florence. Under their patronage and in a century when the highest art of the world was developed, the original pieces of Medici lace were made. The frontispiece, a copy of a portrait by Rubens of Marie de Medici, who later became Queen of France, shows a collar in the fashion of the day adorned with lace so closely resembling the modern product that none but a connoisseur could discern the difference. The original is composed entirely of the finest of needlework. In the modern production the worker finds all the laborious part of the task performed in advance, and is therefore enabled to produce the same beautiful and artistic result with the smallest possible amount of effort. All that is necessary is to tastefully combine the materials at hand, sewing them into shape. These materials consist of the braids, motifs, and buttons as illustrated.


The braids Nos. 3400, 3401, 3402, 3403, 3404, 3409, 3412, 3413, and 3414, show the button-529/2 hole-stitch effect which forms the connecting links of the lace, some with and some without picot loops. There are, also, the broader bands, Nos. 3405, 529/3 3406, 3407, 3408, 3411, and the



edge effects, Nos. 3300, 3301, 3410, the motifs, Nos. 50 to 59, and the crochet buttons needed to complete many of the designs. What may be accomplished with these materials is shown by many beautiful examples in the pages which follow.

\* The name Medici is registered with U. S. Pat. Off. as a Trade Mark for Braids, Lace Ornaments, Stamped Patterns, etc.









Reg. U. S. Pat. Off. (Copyright 1908, by Bernhard Ulmann & Co.) 3

Reg. U. S. Pat. Off.



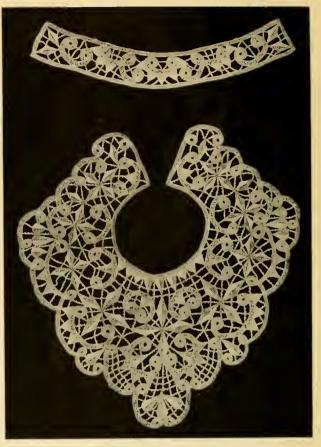
Medici Lace Collar, No. 506/3008, in design and style somewhat resembling the original Medici collar; requirements:

Braids, No. 3301... 3 yds. Medallions, No. 50....73 pcs. "" 3404...12 " " " 53... 42 " " 3406... 8 " " 55....30 " Buttons, No. 529/2, 19 pcs.



Reg. U. S. Pat. Off. Medici Lace Yoke and Stock Collar, No. 502/3905; requirements:


Braids, No. 34018 yds.	Medallions,	No.	50 4 pcs.
" " 34079 "	6.6	4 6	5223 "
Buttons, No. 529/3, 5 pcs.		5.5	5422 "
	6.6	6.6	50 28 "



Reg. U. S. Pat. Off.

Medici Lace Yoke and Stock Collar, No. 502/3902; requirements:


Braids, No.	3408 7 yds.	Medallions, N	o. 51	pcs.
68 66	3407	6.C 6	6 52 12	¢ ¢
4.6 6.6	340312 "	6.6 G	· 56 <b>1</b> 6	66
Medallions,	No. 58. 4 pcs.		5523	٤
	" 59.7 <sup>°</sup> "	£ 6 - 6	576	6 6



Reg. U. S. Pat. Off.

Medici Laces, with corners and insertions to match, come in great variety, with many pleasing effects. Figure No. 512/3919 is a handsome example of a Medici Lace border.

It is obvious that from any of them not only lace by the yard can be made, but also pillow shams, bureau scarfs, table covers, or curtains, of any desired dimensions.



Medici Lace Yoke and Stock Collar, No. 502/3904; requirements:


Braids,	No.	3301	23	yds.	Medallions,	No.	50	.37	pcs.
4.6	6.6	3401	12		£ £				
4.6	4.6	3407		66	6.6	4.4	52	11	¢ (
4.1	10	3408 .	$6\frac{1}{2}$	4	Buttons,	No.	529/3,	18	6.6



Reg. U. S. Pat. Off.

Medici Lace Collar and Cuff Set, No. 503/3917; requirements:

Braids, No. 3404....12 yds. Medallions. No. 51... 28 pcs. " 3406.... 5 " " 54....36 " Buttons, 529/3, 11 pcs. " 56....22 "



Reg. U. S. Pat. Off.

Medici Lace Collar and Cuff Set, No. 503/3903; requirements:

Braids, No. 3301 31/3 yds.	Medallions,	No.	50	16 pcs.
" " 3407 6 "	6.6	6.6	52	. 20 **
" " 3404 6 "	6.6	6.6	53	.12
Buttons No. 529/3, 16 pcs.	4.6	64	55	20 *




Reg. U. S. Pat. Off.

Medici Lace Collar and Cuff Set, with tab, No. 504 3906; requirements:

Braids, No. 3404 ... 8 yds. Medallions, No. 50....25 pcs. "  $3407....6\frac{1}{2}$ " " 59....29" Buttons, No. 529/3, 4 pcs.

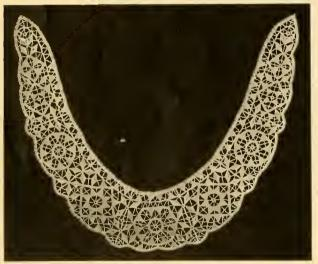
In this pattern variety is secured with some of the plain stitches employed in Renaissance and Battenberg work, and for which the Battenberg linen thread is the most suitable material.



Reg. U. S. Pat. Off.

Medici Lace Collar and Cuff Set, No. 510/3913; requirements:

Braids,	No.	3300 1	<u>l</u> y	ds.	Medallions,	No.	52.:.	13	pcs.
		34011			64				
4.6	" "	3407	9	6 h	6.6	"	58	.48	11
		Butto	ns.	No.	529/2, 12 p	CS,			



Reg. U. S. Pat. Off.

No. 514/3922 shows a coat collar or bertha which approaches the original lace closely enough to deceive a connoisseur. The requirements for this handsome piece are:


Braids,	No.	340918	yds	Medallions, No. 51 58 pcs.
66	64	$34073\frac{1}{2}$	٤.	" " 55 <b>11</b> 0 "
" "	• 6	$34052\frac{1}{4}$	66	Buttons, No. 529/319 "
6.6	61	$34103\frac{1}{4}$	6.6	Also cuffs to match; requirements:
* 6	" "	$34051\frac{1}{4}$	66	Medallions, No. 5120 pcs.
6.6	"	$34071\frac{1}{6}$	"	" " 5556 "
6.6	4.6	34098	66	Buttons, No. 529/3 6 "



#### Reg. U. S. Pat. Off.

No. 515/3923, is a dainty cap for a baby, for which the following materials are needed:

Braids,	No.	3407	6	yds.	Medallions,	No.	51	.24	pcs.
66	66	3404	4	"	6.6	64	56	.68	66
6	""	3301	$\frac{1}{3}$	66	<i>(</i> ‡	"	50	. 3	66
		Butt	on	is, No.	529/2, 6 pc	S.			




Reg. U. S. Pat. Off.

Medici Lace Waist Decoration, No. 511/3918; requirements:

Braids, No. 340318 yds.	Medallions,	No.	50	<b>111</b> pcs.
" " 3406 <b>.1</b> 4 "	6.6	66	51	31 "
Buttons, No. 529/2, 17 pcs.	4.6	6.6	52	39 "
" " 529/3, 23 "	6	. 6	58.	33 "
	66	66	59	35 "


This pattern furnishes an elaborate and elegant waist decoration, with large plastron effect, shoulder bands, and stock collar to match.



Reg. U. S. Pat. Off.

Many other dress ornaments are shown, which may be used freely and arranged in varions ways, to suit the taste and the fancy of the wearer. As, for example, waist decoration, No. 516/3924, which requires:

Braids,	No	3404 10	) yds.	Medallions,	No.	54	44 pcs.
6.6	66	3407	ວິ ແ	6.	66	55.	36 "
66	6.6	34104	1 "	66	6.6	52	14 **
Buttons	5. No	529/3, 38	pcs.	64	٤	57.	42 "



#### Reg. U. S. Pat. Off.

518/3930 518/3934 518/3937 Effects of this kind may be elaborated with smaller motifs, three of which are here shown. They may be applied in a great variety of ways, with splendid results.



Reg. U. S. Pat. Off.

No. 507/3911 shows a summer hat made of Medici Lace, surely one of the most attractive uses to which it can be put; requirements:

Braids,	No.	3400	.15 )	yds.	Medallions,	No.	50	. <b>11</b> 3 j	pes.
- 4	" "	3407	$.6\frac{1}{2}$	• •	£ 8	6 6	51 .	20	"
6.6	**	3410	.34	* 6	4.6	" "	52	.30	٤.
Buttons	5, No	o. 529/3,	<b>11</b> p	CS,	••	64	56	55	"

(Copyright 1908, hy Bernhard Ulmann & Co.)






Figure No. 500/3900, shows a table centerpiece. The same pattern comes in a variety of sizes, from a plate doily up to a large table centre.



Reg. U. S. Pat. Off.

A similar range of sizes is provided for the square pattern No. 501/3901, in which Medici Lace surrounds a linen centre, richly ornamented with Medici Medallions, in combination with English Embroidery. The design is also suitable for a bureau scarf.



#### Reg. U. S. Pat. Off.

An all-lace piece is shown as Figure No. 519/3956. When applied on scrim or guipure net it makes a very attractive door panel. The requirements are:

Braids, No. 34063½ yds.	Medallions, No. 5	i430 pcs.
·· ·· 341014 ···	" " 5	57 <b>1</b> 0 "
" " 3403 7 "	" " 5	8 8 ''
Medallions, No. 51 8 pcs.	5	92 **
" " 52 4 "	Buttons, No. 5	329/3, 10


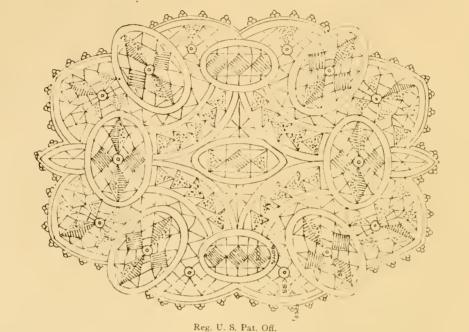
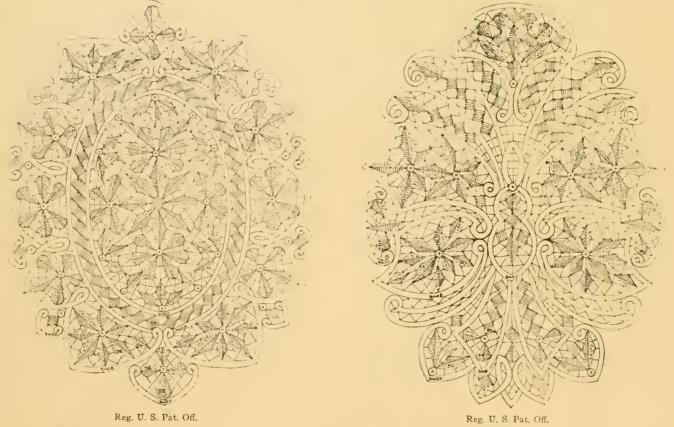


Figure No. 878 shows a Lingerie Sofa Pillow edged with Medici Lace. In addition, the linen centre is ornamented with Medici Lace Medallions and buttonhole or Madeira Embroidery similar to 501/3901, page 9.

ON THE PRECEDING PAGES ARE SHOWN BUT A FEW OF THE PATTERNS SUPPLIED FOR THIS BEAUTIFUL LACE. MANY MORE EXCELLENT DESIGNS FOR MEDICI LACE HAVE BEEN PREPARED AND A SELECTION OF THEM REPRODUCED ON THIS AND THE PAGES THAT FOLLOW.

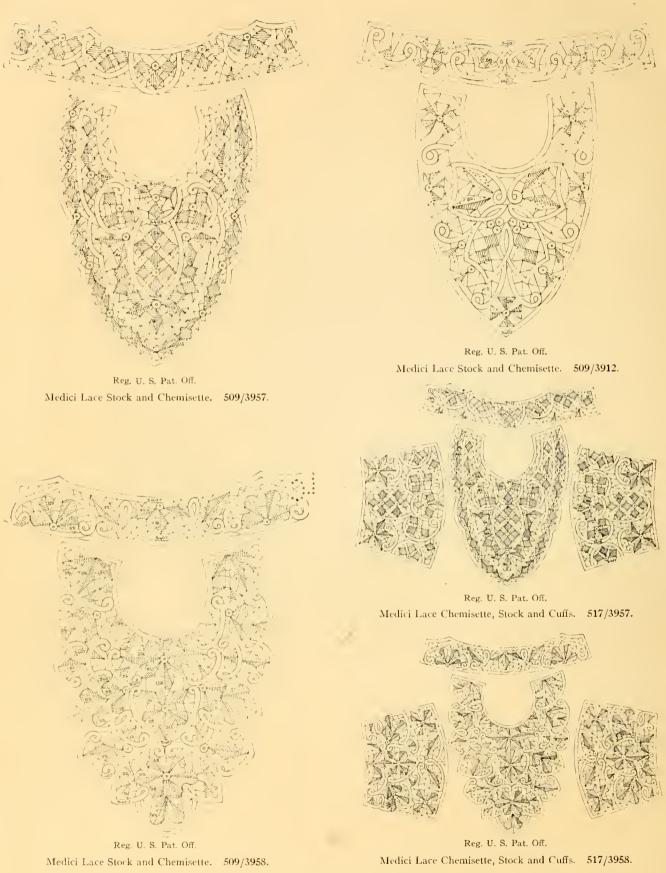


Medici Lace Door Panel. 519/3955.




Medici Lace Door Panel. 519/3950.


Medici Lace Door Panel. 519/3954.




(Copyright 1908, by Bernhard Ulmann & Co.)






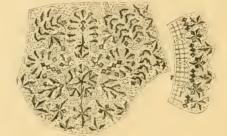


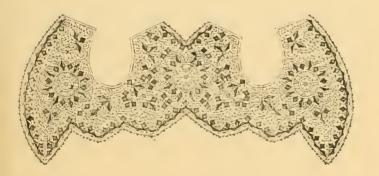
Reg. U. S. Pat. Off. Medici Lace Chemisette, Stock and Cuffs. 517/3925.

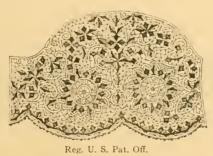




Reg. U. S. Pat. Off. Medici Lace Waist. 505/3907.

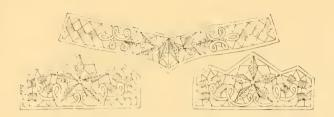






Medici Lace Bolero. 520/3949.

Reg. U. S. Pat. Off. Medici Lace Three-quarter Coat. 521/3959.



MARCHAN CHANG

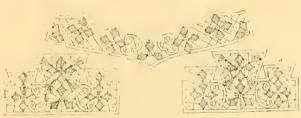
Reg. U. S. Pat. Off. Medici Lace Insertion and Corner. 513/3952.

Reg. U. S. Pat. Off. Medici Lace Stock and Cuffs. 503/3914.



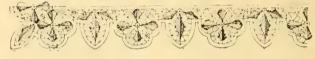
Reg. U. S. Pat. Off.

Medici Lace Turnover and Cuffs. 508/3915.



Reg. U. S. Pat. Off.

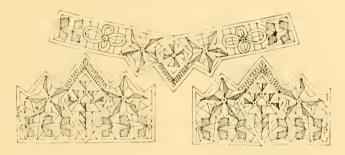
Medici Lace Stock and Cuffs. 503/3916.



Reg. U. S. Pat. Off. Medici Lace Border and Corner. 512/3952.



Reg. U. S. Pat. Off. Medici Lace Border and Corner. 512/3920.



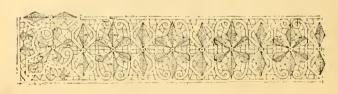
Reg. U. S. Pat. Off. Medici Lace Stock and Cuffs. 503/3917.



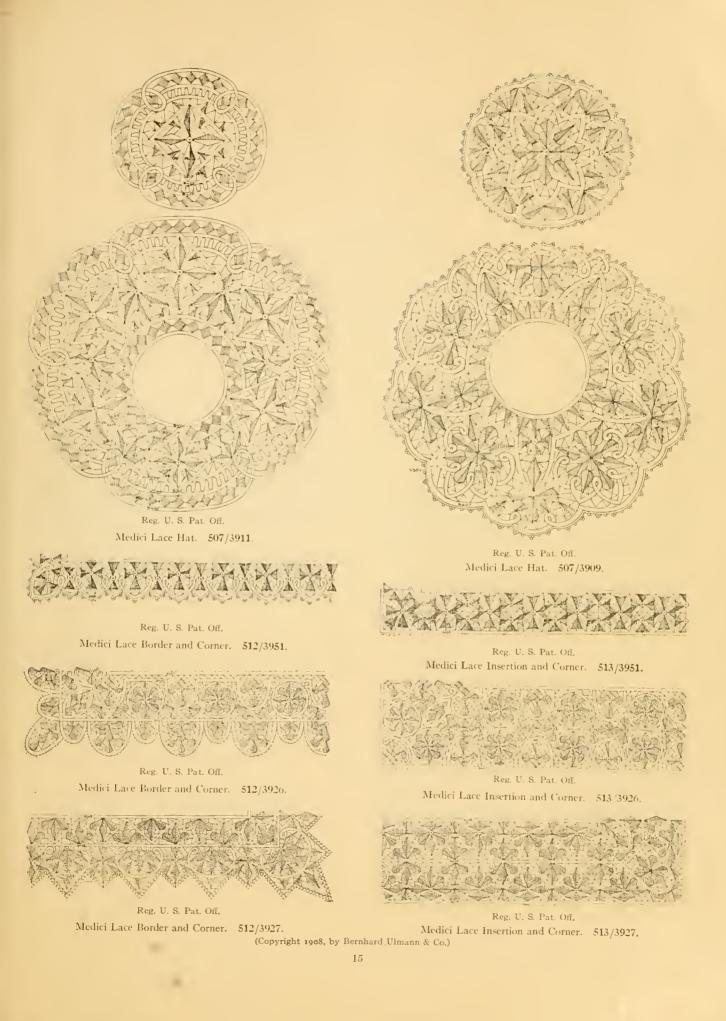
Reg. U. S. Pat. Off. Medici Lace Turnover and Cuffs. 508/3940,



Reg. U. S. Pat. Off. Medici Lace Insertion and Corner. 513/3920.



Reg. U. S. Pat. Off. /3940. Medici Lace Insertion and Corner. 513/3919. (Copyright 1908, by Bernhard Ulmann & Co.)





Medici Lace Ornament. 518/3936.



Reg. U. S. Pat. Off. Medici Lace Ornament. 518/3928.



Reg. U. S. Pat. Off.

Medici Lace Ornament. 518/3942.



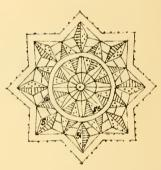
Reg. U. S. Pat. Off. Medici Lace Ornament. 518/3939.



Medici Lace Ornament. 518/3929.



Reg. U. S. Pat. Off. Medici Lace Ornament. 518/3940.



Reg. U. S. Pat. Off. Medici Lace Ornament. 518/3933.



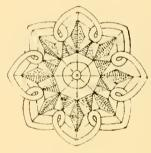
Reg. U. S. Pat. Off.

Medici Lace Ornament. 518/3935.

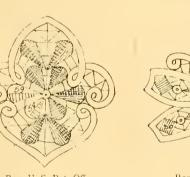
Reg. U. S. Pat. Off. Medici Lace Ornament. 519/3945.



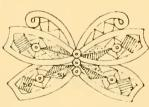
Reg. U. S. Pat. Off. Medici Lace Ornament. 518/3943.



Reg. U. S. Pat. Off. Medici Lace Ornament. 518/3938.



Reg. U. S. Pat. Off. Medici Lace Ornament. 518/3931.



Reg. U. S. Pat. Off.

Medici Lace Ornament.

518/3941.

Reg. U. S. Pat. Off. Medici Lace Ornament. 518/3944.



Medici Lace Ornament. 518/3932.

### "DO YOUR OWN INITIAL STAMPING."

## BEAR STAMPING LETTERS



## ONE SPOOL OF INITIALS ONLY 10 CENTS

NO APPARATUS NEEDED EXCEPT A HOT IRON

The simplicity, convenience and cheapness of this article will appeal to every woman interested in embroidery work.

Letters below show the five sizes in which they can be procuredad



SIZE 11

SIZE 14

TWENTY-FOUR

**SIZE 18** 



SIZE 21

AND



SIZE 25 SIX LETTERS PER SPOOL

USE BEAR LUSTRE FOR EMBROIDERING

# USE THE BEAR BRAND EMBROIDERY COTTONS

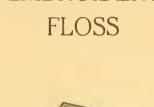
HELIOS

**EMBROIDERY** 

BEAR LUSTRE For All Kinds of White Embroidery



is a thread of established reputation, known to be the best. It comes in several thicknesses, from fine to coarse. and produces the most delightful effects, excelling all others in its brilliant lustre, clear white color, and even thread.





comes in both white and a wide range of beautiful colors. It is as glossy as the best grade of silk, far less expensive, and has exceptional value for all kinds of needlework where a fine thread is required.

ORION **EMBROIDERY** FLOSS



has a twisted, heavy thread, ideally suited to embroidery in bold effects. Every color is represented, with the carefully selected tones needed for shaded embroidery. Produces results equal to silk.

# BATTENBERG THREAD

#### MADE OF THE PUREST LINEN IN WHITE, CREAM, AND ARABIAN COLORS



Suitable for all kinds of lace work-Battenberg, Cluny, Duchess, Irish Crochet -and anything for which a highly finished, hard, durable linen thread is important

Remember the Name-BATTENBERG THREAD-and Use No Other

