
A Book of





Published By KING'S NEEDLECRAFT LACE STUDIO SPRINGFIELD, ILL.

A Book of Edgings

FOR

Pillow Slips, Dresser Covers, Towels and Dress Trimmings

COLLECTED AND ARRANGED BY

HELEN S. KING

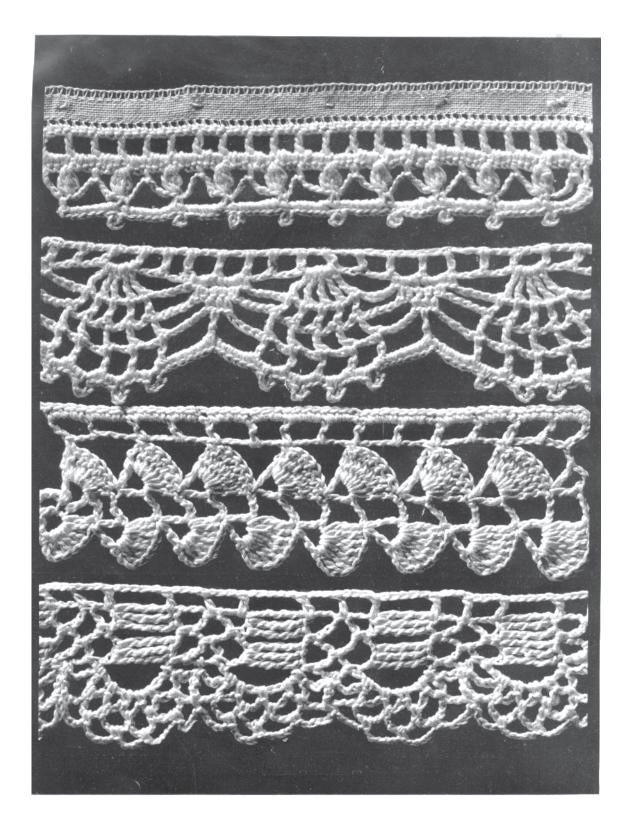
PRICE, 25 CENTS

PUBLISHED BY

King's Needlecraft and Cace Studio

SPRINGFIELD, ILL.

Copyrighted August 24, 1912 by Helen S. King, Springfield, Ill.





EDGINGS



PREFACE.

The following edges are the plain crochet which can be made of any kind of crochet thread, either in fine or coarse, depending on the kind of material used.

These designs are for linen and bath towels, pillow-slips, dresser covers, table runners, doilies, dresses, curtain and pin-cushion edges.

The edges which are worked through the material such as towels, pillow-slips, dresser covers, etc., the last row may be made in any color desired.

The foundations of the following laces consist of a chain stitch, double stitch, triple-treble, double triple-treble and picot.



CHAIN STITCH.

Make one or several stitches any length desired.




DOUBLE STITCH.

This is made by working on cord or through the material. Pass hook through the material, picking up thread—cast off two loops—pass hook under cord—pick up thread and cast off two loops.




TREBLE STITCH.

Thread over the hook once and cast off two and two.



Double Treble.

Thread over the hook twice—cast off three times—two and two and two.



DOUBLE TRIPLE-TREBLE.


Thread over hook three times. Cast off two—cast off two—cast off two—cast off two.



PICOT STITCH.

Make four doubles over cord—four chains for a picot—passing the hook through the pearl stitch, (which is the top of the stitch that looks like a chain), and one of the uprights of the double—four doubles over padding cord. Repeat picot.





No. 1. Towel Edge.

2nd Row.—Make six chains.—one treble and fasten into the third double.—three chains.—one treble.—fasten in the third double.—Repeat across and Turn.

3rd Row.—Four chains.—one double treble in second space, casting two and two off the hook, leaving two loops on the hook.—double treble into the same space twice.—you should have four loops on the hook.—cast off the four loops—which closes the treble at the top—this cluster will be three double trebles.


Four chains.—fasten with a double in the next space.—four chains.—which will repeat the double treble cluster.—repeat.—Turn.


4th Row.—Four chains.—fasten with a double to the top of the cluster. Repeat across.—Turn.

5th Row.—Four chains.—one triple treble.—one chain.—one triple treble.—one chain.—making five in all with one chain between.—three chains.—fasten with a double in the second space.—three chains.—repeat the double trebles across.—Turn.

6th Row.—Edge.—Two doubles over chain between the triple trebles and three doubles over the chain between the clusters.







No. 2. Towel Edge.

2nd Row.—Five chains.—treble in second double.—one chain.—treble in second double.—Repeat across.—Turn.

3rd Row.—Make two chains which is the height of one treble.—treble into each stitch.—Repeat across.—Turn.

4th Row.—Two chain.—treble into the five following stitches.—three chains.—treble into the next six following stitches.—Repeat across.—Turn.


5th Row.—Five chains.—treble into the second stitch and the two following stitches.—three chains.—two trebles over the lower three chains.—three chains. treble into the third stitch and the two following stitches.—Repeat across.—Turn.

6th Row.—Two doubles over the lower chain.—four chains.—four doubles over the next three chains.—four chains.—four double over the next three chains.

Repeat across.—Turn.

7th Row.—Over the four chains make three doubles.—one picot.—three doubles. one chain and repeat the three doubles and picot over the four chains.

Repeat across.



No. 3. Towel Edge.

2nd Row.—Five chains.—fasten into fourth double.—nine chains.—fasten into seventh double.


Repeat across five chains and nine chains.—Turn.


3rd Row.—Over the five chains make three clusters of triple trebles with two chains between.—these clusters consist of thread over the hook twice.—cast off two and two leaving two loops on hook.—make two more double trebles, casting two and two, leaving four loops and three trebles.—two chains.—Repeat double cluster twice.—(Three in all)—fasten with a double over the nine chains.—three chains.

Repeat double clusters across.—Turn.

4th Row.—Over the chains between the double treble clusters cover with doubles with a picot between cluster.—over the three chains make four doubles.







No. 4. Towel Edge.


2nd Row.—Two chain.—one treble in the first and second doubles.—two chains and skip two doubles.—one treble in the next three doubles.—Repeat across.—Turn.

3rd Row.—Five chains.—three trebles in the next space.—two chain.—three trebles in the next space.—Repeat across.—Turn.

4th Row.—Two chain.—one treble.—one chain.—one treble.—(5 in all with 1 chain between)—two chain.—fasten with a double in the next space.—two chain.—one treble.—one chain.—one treble—(5 in all)—Repeat across.—Turn.

5th Row.—Edge.—A loop of four chains.—fasten between each treble and a loop of four chains.—fasten with double each side of double between clusters.





No. 5. Towel Edge.

2nd Row.—Six chains.—one treble into the third double.—two chains.—one treble into the third double.—Repeat across.—Turn.

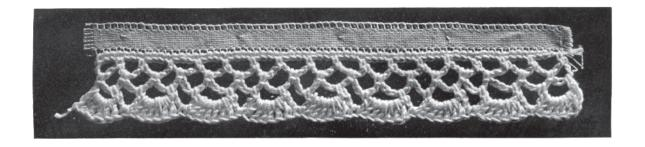
3rd Row.—Same as Second Row.—Turn.

4th Row.—Two chain.—one treble.—one chain.—one treble.—(4 in all)—two chain.—fasten with one double in the second space.—two chain.—treble into the second space.—(4 in all)—with one chain between.—Repeat across.—Turn.

5th Row.-Edge.-A loop of four chains fastened between each treble.

Repeat across.—Turn.





No. 6. Towel Edge.

2nd Row.-Five chains.-fasten in the fourth double with double.


Repeat across.—Turn.

3rd Row.—Five chains.—fasten in the loop of five chains with double.

Repeat across.—Turn.

4th Row.—Same as Third Row.

5th Row.—Two chain.—a cluster of six trebles in first loop.—one double in next loop.—Repeat across.—Turn.



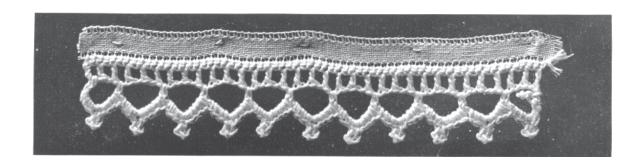
No. 7. To WEL EDGE.

2nd Row.—Five chains.—one treble in third double.—two chains.—one treble in third double.—Repeat across.—Turn.

3rd Row.—Five chains.—fasten with a double to each lower treble.

Repeat across.—Turn.

4th Row.—One chain.—a cluster of six double trebles in first loop.—one chain.—double in next loop.—one chain.—a cluster of six double trebles in the next loop. Repeat across.



No. 8. Towel Edge.


Double across end of towel.—Turn.

2nd Row.—Five chain.—one treble.—two chain.—one treble.—fasten in every second double. Repeat across.—Turn.

3rd Row.—Five chains into fourth space.—fasten with a double.—

Repeat across.—Turn.

4th Row.—Over chain of five make three doubles.—one picot.—three doubles.—Repeat across.




No. 9. Towel Edge.

2nd Row.—Two chains.—three trebles into the fourth double.—three chains.—three trebles.—fasten into the same double.—one double in fourth double.—four chains.—one double in the fourth double.—four chains.—one double in the fourth double.—three chains.—three trebles in the same double.—Repeat across.—Turn.

3rd Row.—Two chains.—four trebles over three chains of the lower cluster.—two chains.—four trebles in the same place (8 in all).—one double.—fasten in the loop below.—four chains.—fasten in the next loop.—four chains.—fasten in the next loop.

Repeat trebles, also loops, across.—Turn.

4th Row.—Edge.—One double in every stitch above the trebles.—two doubles over chain between.—five doubles over the four chain.—Repeat across.



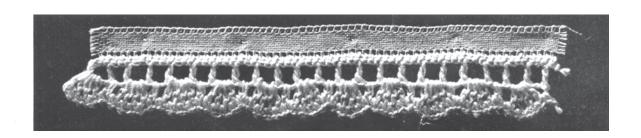
No. 10. Towel Edge.

2nd Row.—Make six chains.—treble into the third double.—two chains.—treble into third double.—Repeat across.—Turn.

3rd Row.—Five chains.—three trebles in first space.—one treble.—two chains.—three trebles in third space.—Repeat one treble.—two chains.—three trebles in third space.—Repeat across.—Turn.

4th Row.—Five chains.—three trebles over the two chains.—one treble.—two chains.—three treble over the two chains.—Repeat across.—Turn.

5th Row.—Two chains.—three trebles over the two chains.—two chains.—fasten with a double over the next two chains.—two chains.—four trebles over the next two chains.—Repeat across.



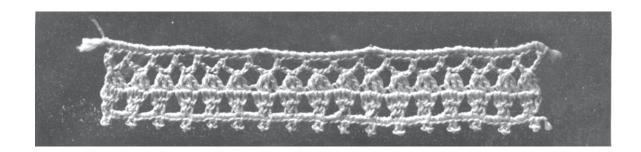
No. 11. Towel Edge.

Double across end of towel.—Turn.

2nd Row.—Six chains.—treble into third double.—two chains.—treble into third double.—Repeat across.—Turn.

3rd Row.—Two chains.—one treble.—one chain.—one treble.—one chain.—one treble.—two chains.—fasten into double in next space.—two chains.—Repeat trebles (four in all) with one chain between.—Repeat across.—Turn.

4th Row.—One double over each chain between trebles.—pass to the next cluster of trebles and repeat, forming the edge.



No. 12. Towel Edge.

Double across end of towel.—Turn.

2nd Row.—Five chains.—fasten in every third double.—Repeat across.—Turn.


3rd Row.—Two chains.—two trebles.—fasten into the center stitch of the five chains.—three trebles in the center stitch of the five chains.—Repeat across.—Turn.

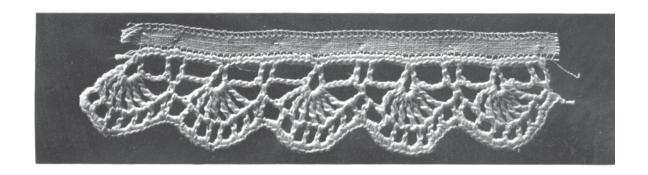
4th Row.—Two chains.—one treble in the next stitch leaving two loops on the hook.—treble into next stitch, casting the last loop through the preceding loops.—two chains.—one treble into next stitch leaving two loops on the hook.—treble into next stitch leaving one loop.—treble into the next leave a loop.—cast off the four loops and to each cluster should be three trebles with four loops on the hook.—fasten the four loops together and start out with two chains.

Repeat treble cluster.—Turn.

5th Row.—Over the two chains make three doubles with a picot over the top of the cluster of trebles.







No. 14. Towel Edge.

2nd Row.—Make six chains and treble into first double.—four chains and treble back into same double.—Make four chains.—Treble into fifth double.—Two chains—treble into same double.—This will form a loop and square alternate.

Repeat across towel.—Turn.


3rd Row.—Triple treble into loop eight times with one chain between each triple treble.—Three chains—fasten with double into square.—Three chains.

Repeat across end of towel.—Turn.

4th Row.—Two chains.—Treble between each triple treble.—Two chains.—One treble over the three chains.—One treble over the next three chains.—Two chains.—One treble.—Repeat across.—Turn.

5th Row.—To finish edge.—Three doubles over the two chains between trebles.





No. 15. Towel Edge.

2nd Row. Make six chains and treble into the fourth double.—Three chains—treble into the fourth double—three chain.—Repeat across.—Turn.

3rd Row.—Two chains.—treble four times into each space ,8 in all) to a cluster.—three chains.—one treble into the second space.—three chains.—one treble.—fasten in the same space.—three chains.—treble four times into second and third space (8 in all).—Repeat across.—Turn.

4th Row.—Same as third Row.—Turn.

5th Row.—Same as fourth Row except two treble less on each cluster.—Turn.


6th Row.—Two chains.—one treble into each following five stitches.—three chains.—treble into top of lower treble.—three chains.—treble into loop.—three chains.—treble into top of next lower treble.—three chains.—treble into top of second treble, and into the three following (4 in all).—three chains.

Repeat across.—Turn.

7th Row.—Two chains.—treble into next three stitches.—three chains.—treble into next treble.—three chains.—treble into the space.—three chains.—treble into the next space.—three chains.—treble into the treble.—three chains.—treble into the second treble.—treble into the next.—three chains.—Repeat across.—Turn.

8th Row.—Two chains.—treble into the next stitch.—three chains.—treble into the treble.—three chains.—treble into the space.—three chains.—treble into next space.—three chains.—treble into same space.—three chains.—treble into next space.—three chains.—treble into same space.—three chains.—treble into next space.—three chains.—treble into the treble.—three chains.—fasten with a double between the two trebles.—three chains.—treble into the next treble.—Repeat across.—Turn.

9th Row.—Cover the three chains with four doubles and a picot over the top of each treble until you come to center loop.—Cover chain with two doubles.—one picot.—two doubles.—Repeat across.




No. 16. Towel Edge.

Double across end of towel.—Turn.

2nd Row.—Make a long double loop, double back on the side that has one thread. Make another long loop, double back on the one thread side.—double into the third double on the towel.—Repeat across. Make four rows deep. This is called Knot Stitch or Shawl Stitch.

Edge.—Make five chains from knot to knot.—Repeat across.—Turn.—Cover the five chains with four doubles.—one picot.—four doubles.—Repeat across.



No. 17. PILLOW-SLIP LACE.

1st Row.—A chain of 30.—Turn.—Double treble into third chain.—double treble into the same stitch.—three chains.—double treble back three times into the same stitch, (6 double trebles in all).—one chain.—one double treble into the second stitch.—seven double trebles in the following seven stitches, (Making 8 in all).—

Three double trebles in the third stitch—three chains.—three double trebles back in the same stitch, (6 in all).—Double treble into the third stitch and the following seven stitches. (Making 8 in all.)

Double treble three times in the third stitch.—three chains.—double treble three times back in the same stitch. (6 in all).—Turn.

2nd Row—Three chains.—double treble three times over the three chains.—three chains.—double treble three times back over the same three chains.—double treble into the first stitch.—six chains.—double treble into the seventh stitch.—double treble three times over the three chains.—three chains.—double treble three times back over the same three chains.—double treble into the next stitch.—six chains.—double treble into the seventh.—double treble three times over the three chains.—three chains.—double treble back three times over the same three chains.—double treble into the third stitch.—Turn.

3rd Row.—Three chains.—third row same as first row.


4th Row.--Fourth row same as second row.

5th Row.—Fifth row same as first row. From this row start the scallop.—fifteen double trebles back over the three chains the second row back, fasten to the edge of the third row back.—Turn.—Two chain.—one treble into each stitch with one stitch between.—This is now to the 6th Row of the insertion which is made the same as the second row.—Turn.

7th Row.—Three chains.—seventh row same as first row. This is now to the third row on the scollop which is double trebles in every stitch with one chain be tween.—fasten to the top of the fourth row back.—Turn.

Edge of Scollop.—Made of four chains.—fasten with a double between each double treble. This brings you back to the eighth row.—Repeat.





No. 18. PILLOW-SLIP LACE.


Ten chains.—fasten into a circle.—four chains.—twenty-nine double trebles into the circle.—Turn.

2nd Row.—Three chains.—one treble in every other stitch with one chain between. (15 squares in all).—Turn.

3rd Row.—Five chains.—fasten with double between each treble. (11 loops in all).—seven chains.—fasten to the top of the last treble.—Turn.

4th Row.—Four chains.—twenty-nine double trebles over the seven chains.—two chains.—fasten in second loop.—Turn.

5th Row.—Repeat second row and then repeat third row.



CUT OF THIS PILLOW-SLIP LACE ON THE COVER.

No. 19. PILLOW-SLIP LACE.

Ten chains.--close in a circle.--seven chains.--Turn.

Triple treble eighteen times in circle.—five chains.—Turn.

Double treble into each stitch, leaving one loop each time on hook.—when you have four loops, draw thread through and close.—five chains between each double treble.—one chain.—Turn.

Nine doubles over the five chains.—over the top of the last cluster of the double trebles make five chains.—fasten with double.—go out seven chains.—Turn.

Repeat eighteen triple trebles.


Five chains.—Turn. Repeat double treble clusters across.—one chain.—fasten back with double into the first circle when commencing the lace only.—one chain.—Turn.

Nine doubles over the five chains.—five chains.—fasten to top of cluster of double trebles.—seven chains.—Turn.

Repeat the eighteen triple trebles.—five chains.—Repeat double treble clusters five chains between.—one chain.—fasten back to the top of double treble cluster.—Turn and Repeat nine doubles over the five chains.

This number can be used with or without the shaping line.





No. 20. PILLOW-SLIP LACE.

Twenty chains.—Turn.

1st Row.—Five chains.—fasten in fourth chain.—Make four following loops of five chains. (5 loops in all).—Turn.

2nd Row.-Repeat back five loops of five chains.-Turn.

3rd Row.—Repeat back five loops of five chains.—This commences the scallop one chain.—treble back into second row seven trebles with one chain between, and fasten to the third row back.—Turn.—Work back with a loop of four chains, fasten between each treble.—two chains from the last loop, fasten into the first loop of the third row of insertion.

4th Row.—Two chains.—three trebles into the first loop.—one chain.—Repeat the three trebles in the following loops with one chain between.—Turn and repeat from the first row.

Shaping line is put on after the lace is finished.—one treble with three chains between each treble.—Turn and cover the three chains with four doubles.



