USPTO PATENT FULL-TEXT AND IMAGE DATABASE



(66 of 113)

United States Patent 5,111,760
Garzone, Jr. May 12, 1992

Double-embroidered lace

Abstract

A multi-embroidered *lace* comprising a first design made of metallic or lustrous type of yarn embroidered onto a ground fabric using an insoluble back thread. A second and different design made of a different yarn from the first is embroidered over the first design utilizing an insoluble back thread. The ground fabric may or may not be soluble as desired.

Inventors: Garzone, Jr.; Raymond G. (505 Fordham Pl., Paramus, NJ 07652)

Appl. No.: **369726**

Filed: **June 22, 1989**

Current U.S. Class: 112/439; 28/164; 112/403

 Intern'l Class:
 D05C 017/00

 Field of Search:
 112/403,439 28/164

References Cited [Referenced By]

U.S. Patent Documents

<u>280094</u>	Jun., 1883	Suter	28/164.
<u>315589</u>	Apr., 1885	Wuillemin	112/439.
<u>322582</u>	Jul., 1885	Cornely	112/404.
<u>358156</u>	Feb., 1887	Juncker	112/403.
<u>466566</u>	Jan., 1892	Jenny	112/403.
<u>525738</u>	Aug., 1894	Hauser	28/164.
<u>741302</u>	Oct., 1903	Buff	112/403.
<u>865640</u>	Sep., 1907	Haberer	28/164.
<u>1581936</u>	Apr., 1926	Lehmann	112/439.
<u>1771154</u>	Feb., 1930	Stern	112/439.
<u>1835866</u>	Dec., 1931	Harold	28/164.
<u>1976686</u>	Oct., 1934	Waterfield	112/439.
<u>2132603</u>	Oct., 1938	Brickner	112/439.
<u>2365315</u>	Dec., 1944	Willimsa.	
<u>3315329</u>	Apr., 1967	Yoshioka	28/164.
<u>3377678</u>	Apr., 1968	Moriya	28/164.
<u>3438107</u>	Apr., 1969	Gula et al.	28/164.
<u>3463692</u>	Aug., 1969	Brunner	112/439.
<u>3498737</u>	Mar., 1970	Robinson et al.	28/164.
<u>3766872</u>	Feb., 1973	Krieger.	
4073299	Feb., 1978	Murata	112/439.
<u>4570311</u>	Feb., 1986	Kawamura et al.	28/164.
<u>4788922</u>	Dec., 1988	Clarius	112/403.

Primary Examiner: Sewell; Paul T. Assistant Examiner: Cicconi; BethAnne C. Attorney, Agent or Firm: Weingram & Zall

Claims

I claim:

- 1. A Schiffli embroidered fabric, comprising:
- a base material;
- a first Schiffli embroidered design, embroidered onto the base material, the embroidered design comprising a metallic yarn selected from the group consisting of gold, silver, and pearlescent; and
- a second Schiffli embroidered design overlaying, at least in part, the first embroidered design, and embroidered onto the base material and the first embroidered design, the second design comprising a second yarn,

wherein a portion of the metallic yarn is visible through a portion of the second embroidered design.

- 2. The embroidered fabric of claim 1, wherein the base material is soluble.
- 3. A Schiffli embroidered fabric, comprising:
- a first Schiffli embroidered design, the embroidered design comprising a metallic yarn selected from the group consisting of gold, silver, and pearlescent; and
- a second Schiffli embroidered design overlaying at least in part, the first embroidered design, and embroidered on to the first embroidered design, the second design comprising a second yarn,

wherein a portion of the lustrous yarn is visible through a portion of the second embroidered design.

- 4. A method of manufacturing a Schiffli embroidered fabric, comprising the steps of:
- (a) embroidering on to a base material a first Schiffli embroidered design comprising a metallic yarn selected from the group consisting of gold, silver, and pearlescent; and

(b) embroidering on to the base material and the first embroidered design, a second Schiffli embroidered design, the second embroidered design overlaying at least in part the first embroidered design and comprising a second yarn,

wherein a portion of the metallic yarn is visible through a portion of the second embroidered design.

- 5. The method of claim 4, wherein the base material is soluble.
- 6. The method of claim 5, further comprising dissolving the base material.

Description

BACKGROUND OF THE INVENTION

1. Field of the Invention

This invention relates, generally, to the manufacture of *lace* and more particularly to the embroidering of one layer on top of another in order to form *lace*.

1. Prior Art

Embroidery and *lace* are well known. Embroidery is the ornamentation of fabric with needlework having fanciful details. On the other hand, *lace* is a delicate fabric made of yarn or thread having an open web-like pattern. Typically, the term embroidered *lace* is used to indicate a delicate-type fabric having open web-like fine detailed patterns.

Traditionally, *lace* was hand-sewn due to its delicate nature and was hence more expensive to manufacture and use than embroidery.

In U.S. Pat. No. 315,589, "*Lace* and the Art of Making the Same", (1885) to Wuillemin, a thread is embroidered onto a dissoluble background. Figures are embroidered adjacent each other and are connected to each other by understitching.

U.S. Pat. No. 322,582, "Imitation Bead Embroidery", (1885) to Cornely describes the concept of forming an outline of a design by using a "shiny material" such as leather, metal and the like.

U.S. Pat. No. 358,156, "Foundation For Embroidered *Lace*", (1887) to Juncker improves upon the manufacture of *lace* by utilizing a soluble background made of India rubber, gutta-percha or gum.

U.S. Pat. No. 2,365,315, "Manufacture of Fabric", (1944) to Williams describes producing a *lace* fabric by stitching the fabric on a support or base material comprised essentially of a soluble polyvinyl alcohol film.

U.S. Pat. No. 3,766,872, "Textured Embroidered Fabric", (1973) to Krieger, describes a type of double-embroidery wherein a face yarn is stitched to a non-soluble ground fabric. The face yarn ends are secured by soluble *bobbin* yarn while a second face yarn is stitched over a part of the first face yarn. The ends of the second yarn are secured by an insoluble *bobbin* yarn. Therefore, when the soluble *bobbin* yarn is dissolved, the partial overlay of the second over the first face yarn holds the first yarn in place with the result that the embroidered pattern has a "textured" or of quilted appearance. The use of a non-soluble ground fabric is important in order for one to obtain this "textured" or quilted look. However, it is evident that the base material could not be dissolved since it is necessary to hold the entire object together.

U.S. Pat. No. 4,788,922, "Adhesively Applied Schiffli Embroidery", (1988) to Clarius teaches the use of heat sealing an embroidered design to another article.

These and numerous other ideas have helped promote the use of embroidered designs and *lace* resulting in low-priced items which include *lace*

Heretofore Applicant knows of no efforts made in double embroidery *lace* . That is, the embroidery of one yarn over another embroidered yarn all on a background fabric.

OBJECTS AND SUMMARY OF THE INVENTION

Accordingly, it is an object of the present invention to provide an embroidered fabric which comprises an embroidery disposed on top of another embroidery, all of which is disposed on a background.

It is yet another object of the present invention to provide an embroidered fabric comprised of at least one first yarn over at least one second yarn either or both of which may be embroidered, all of which is disposed on top of a soluble background.

Still another object of the present invention is to dispose a conventional yarn over a lustrous yarn all of which is disposed on a background which may or may not be soluble thereby producing embroidery or *lace*.

Still a further object is to produce an embroidered fabric, comprising a soluble or insoluble base material, a first insoluble yarn embroidered onto said base material, and a second insoluble yarn embroidered at least in part on said first insoluble yarn wherein the first and second insoluble yarn is secured to the base material by an insoluble back or *bobbin* yarn.

DESCRIPTION OF THE DRAWINGS

Reference may be now had to the accompanying drawings in which:

- FIG. 1 is a perspective view of the embroidered fabric of the present invention;
- FIG. 2 is a partial view of the soluble base material as utilized in the present invention:
- FIG. 3 is a partial view of a metallic yarn embroidered design embroidered onto the soluble base material of FIG. 2;
- FIG. 4 is a perspective partial view of the design of FIG. 1 embroidered onto a base material;
- FIG. 5 is a magnified cross-sectional view of the embroidered fabric of this invention, including the base material;
- FIG. 6 is a magnified cross-sectional view of the embroidered fabric of this invention without the base material.

DESCRIPTION OF THE PREFERRED EMBODIMENT

Referring now to FIGS. 1 and 4 a perspective view of the double-embroidered *lace* 10 of the present invention may be seen. It is to be understood that the proportion and size of the stitching and the like has been slightly exaggerated for clarity purposes only. Additionally, although a particular design is shown, an infinite variety of patterns can and may be made without departing from the spirit and scope of the present invention.

It is to be understood that although many methods of manufacturing embroidery may be acceptable, in the preferred embodiment of the present invention a single or multi-head Schiffli embroidering machine (not shown) is preferred. A description of Schiffli embroidery is found in U.S. Pat. No. 4,788,922 to Clarius which is incorporated herein by reference. In this type of embroidery a needle or front yarn is used and therefore constructs a first layer while a **bobbin** or back yarn (not shown) is used to attach the front yarn to a base material. The fabric comprising the front thread which is to be sewn onto the base material is threaded through the needle eye on the front of the Schiffli loom. This thereby forms the top or front yarn of the embroidery, while the shuttle on the back of the loom is loaded with a cotton, nylon or other suitable yarn called the **bobbin** or back thread. During manufacturing, as the needle penetrates the fabric it is pumped twice at the back of its stroke thereby causing the needle to form a small loop. Contemporaneously, the shuttle moves upwards passing through the loop thus forming a stitch. The **bobbin** on the back thereafter pulls the needle yarn to the back of the fabric and thereby secures the front material to the base material as to form an embroidery or embroidered **lace**.

Accordingly, shown generally at 10 is a double-embroidered design for forming *lace* as envisioned by the present invention. More particularly, yarn borders, e.g. cotton or rayon, 12, 16 and cotton yarn design 14 comprise a second embroidered design which is overlaid onto a first embroidered design 18 which is a contrasting or complimentary yarn. In the preferred embodiment of the present invention, the second embroidered design 12, 14, 16 is of any suitable color, quality or type of material which will aesthetically coordinate with first embroidered design 18.

First embroidered design 18 preferably comprises a metallic, shiny or lustrous type of yarn, e.g. silver, gold, "mother-of-pearl" (pearlescent) (hereinafter referred to as lustrous) which has been found to pleasingly contrast with the non-metallic type yarn, i.e. second embroidered design 12, 14, 16 which is a yarn. Therefore, the shiny embroidered design 18 is visible through portions of the top or second embroidered design in order to create a contrasting look. It has also been found that the first embroidered design may be reversed thereby creating a still different contrasting look.

Referring now to FIGS. 2, 3 and 4, various phases of production of the present invention may be seen. In the preferred embodiment of the present invention, ground or base material 20 is soluble. Accordingly, it may be comprised of fabric or paper or any other suitable material which will dissolve or wash away once subjected to conventional removal techniques such as a bleach solution, hot water or the like. Therefore, once an embroidery is completed the base material 20 may be readily removed.

Sewn directly onto base material 20 is first embroidered design 18 which forms a background design and preferably comprises a lustrous type of yarn.

Once a first embroidery is run through a Schiffli machine, the second and subsequent embroidered design are thereafter run through another or the same Schiffli machine in successive or sequential steps in order to form overlays. Therefore, a plurality of Schiffli machines may be utilized or the same machine may be used.

When the first embroidered design 18 is embroidered onto base material 20, a second yarn such as cotton 12, 14 or 16 is embroidered directly on top of the first embroidered design 18. It is to be understood that a plurality of embroidered design may be utilized. Additionally, a plurality of patterns may be utilized on the same base material.

Referring now to FIGS. 5 and 6, cross-section and side views respectively of FIGS. 4 and 1 may be seen. Here, FIG. 5 illustrates the embroidered pattern with the base material 20 in place. FIG. 6 shows the same pattern with the base material 20 having been previously removed by dissolving or other suitable means.

It is to be understood that many variations of the present invention may be practiced without departing from the spirit and scope of the present invention. For example, other types of embroidery machines may be utilized or different types of base materials such as, adhesive styles may be utilized thereby allowing the double embroidery to be adhesively attached to a garment.

Having thus described the present invention in detail, it is to be understood that the foregoing description is not intended to limit the spirit and scope thereof. What is desired to be protected by letters patent is set forth in the pending claims.

* * * * *





US005111760A

United States Patent [19]

Garzone, Jr.

[11] Patent Number:

5,111,760

[45] Date of Patent:

May 12, 1992

[54]	DOUB	DOUBLE-EMBROIDERED LACE				
[76]	Invento			Garzone, Jr., 505 Paramus, N.J. 07652		
[21]	Appl. ?	No.: 369	,726			
[22]	Filed:	Jun	. 22, 1989			
[51] [52]		•		D05C 17/00 112/439; 112/403; 28/164		
[58]	Field of	f Search		. 112/403, 439; 28/164		
[56]		Re	ferences C	ited		
U.S. PATENT DOCUMENTS						
	280,094 315,589 322,582 358,156 466,566 525,738 741,302 865,640	7/1885 2/1887 1/1892 8/1894 10/1903 9/1907	Wuillemin Cornely Juncker Jenny Hauser Buff Häberer	28/164 112/439 112/404 112/403 112/403 28/164 112/403 28/164		
	1.581.936	4/1926	Lehmann .	112/439		

 1.771,154
 2/1930
 Stern
 112/439

 1.835,866
 12/1931
 Harold
 28/164

 1.976,686
 10/1934
 Waterfield
 112/439

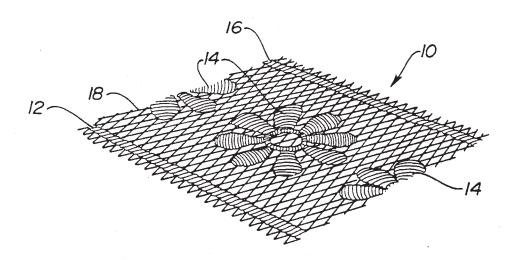
2.132.603		Brickner 112/439 X
2.365.315	12/1944	Willimsa .
3.315.329	4/1967	Yoshioka
3.377,678	4/1968	Moriya 28/164
3,438,107	4/1969	Gula et al 28/164
3,463,692	8/1969	Brunner 112/439 X
3,498,737	3/1970	Robinson et al 28/164 X
3.766.872	2/1973	Krieger .
4.073.299	2/1978	Murata 112/439 X
4,570,311	2/1986	Kawamura et al 28/164
4.788.922	12/1988	Clarius 112/403

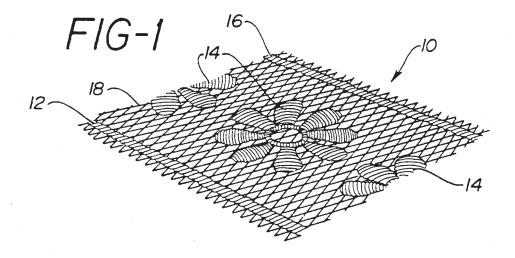
Primary Examiner—Paul T. Sewell
Assistant Examiner—BethAnne C. Cicconi
Attorney, Agent, or Firm—Weingram & Zall

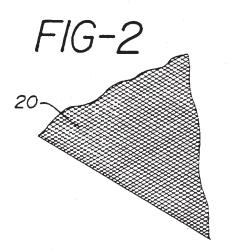
[57] ABSTRACT

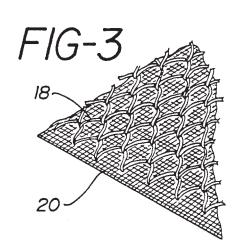
A multi-embroidered lace comprising a first design made of metallic or lustrous type of yarn embroidered onto a ground fabric using an insoluble back thread. A second and different design made of a different yarn from the first is embroidered over the first design utilizing an insoluble back thread. The ground fabric may or may not be soluble as desired.

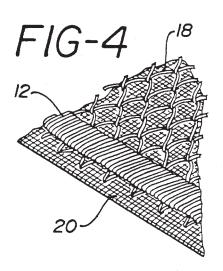
6 Claims, 2 Drawing Sheets

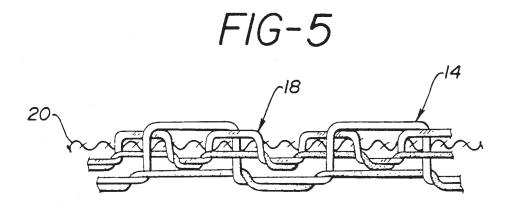




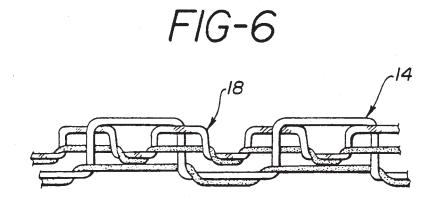








May 12, 1992



DOUBLE-EMBROIDERED LACE

BACKGROUND OF THE INVENTION

I. Field of the Invention

This invention relates, generally, to the manufacture of lace and more particularly to the embroidering of one layer on top of another in order to-form lace.

1. Prior Art

Embroidery and lace are well known. Embroidery is the ornamentation of fabric with needlework having fanciful details. On the other hand, lace is a delicate fabric made of varn or thread having an open web-like pattern. Typically, the term embroidered lace is used to indicate a delicate-type fabric having open web-like fine detailed patterns.

Traditionally, lace was hand-sewn due to its delicate nature and was hence more expensive to manufacture and use than embroidery.

In U.S. Pat. No. 315,589, "Lace and the Art of Making the Same". (1885) to Wuillemin, a thread is embroidered onto a dissoluble background. Figures are embroidered adjacent each other and are connected to each other by understitching.

U.S. Pat. No. 322,582, "Imitation Bead Embroidery", 25 (1885) to Cornely describes the concept of forming an outline of a design by using a "shiny material" such as leather, metal and the like.

U.S. Pat. No. 358,156, "Foundation For Embroi- 30 dered Lace", (1887) to Juncker improves upon the manufacture of lace by utilizing a soluble background made of India rubber, gutta-percha or gum.

U.S. Pat. No. 2,365,315, "Manufacture of Fabric". (1944) to Williams describes producing a lace fabric by 35 stitching the fabric on a support or base material comprised essentially of a soluble polyvinyl alcohol film.

U.S. Pat. No. 3,766,872, "Textured Embroidered Fabric", (1973) to Krieger, describes a type of doubleembroidery wherein a face yarn is stitched to a non- 40 soluble ground fabric. The face yarn ends are secured by soluble bobbin varn while a second face varn is stitched over a part of the first face yarn. The ends of the second yarn are secured by an insoluble bobbin yarn. Therefore, when the soluble bobbin yarn is dis- 45 solved, the partial overlay of the second over the first face yarn holds the first yarn in place with the result that the embroidered pattern has a "textured" or of quilted appearance. The use of a non-soluble ground fabric is important in order for one to obtain this "tex- 50 tured" or quilted look. However, it is evident that the base material could not be dissolved since it is necessary to hold the entire object together.

U.S. Pat. No. 4,788,922, "Adhesively Applied Schiffli Embroidery", (1988) to Clarius teaches the use of heat 55 sealing an embroidered design to another article.

These and numerous other ideas have helped promote the use of embroidered designs and lace resulting in low-priced items which include lace.

Heretofore Applicant knows of no efforts made in 60 double embroidery lace. That is, the embroidery of one yarn over another embroidered yarn all on a background fabric.

OBJECTS AND SUMMARY OF THE **INVENTION**

Accordingly, it is an object of the present invention to provide an embroidered fabric which comprises an embroidery disposed on top of another embroidery, all of which is disposed on a background.

It is yet another object of the present invention to provide an embroidered fabric comprised of at least one first yarn over at least one second yarn either or both of which may be embroidered, all of which is disposed on top of a soluble background.

Still another object of the present invention is to dispose a conventional yarn over a lustrous yarn all of which is disposed on a background which may or may not be soluble thereby producing embroidery or lace.

Still a further object is to produce an embroidered fabric, comprising a soluble or insoluble base material, a first insoluble varn embroidered onto said base material. and a second insoluble yarn embroidered at least in part on said first insoluble yarn wherein the first and second insoluble varn is secured to the base material by an insoluble back or bobbin varn.

DESCRIPTION OF THE DRAWINGS

Reference may be now had to the accompanying drawings in which:

FIG. 1 is a perspective view of the embroidered fabric of the present invention;

FIG. 2 is a partial view of the soluble base material as utilized in the present invention;

FIG. 3 is a partial view of a metallic varn embroidered design embroidered onto the soluble base material of FIG. 2;

FIG. 4 is a perspective partial view of the design of FIG. 1 embroidered onto a base material;

FIG. 5 is a magnified cross-sectional view of the embroidered fabric of this invention, including the base material:

FIG. 6 is a magnified cross-sectional view of the embroidered fabric of this invention without the base

DESCRIPTION OF THE PREFERRED EMBODIMENT

Referring now to FIGS. 1 and 4 a perspective view of the double-embroidered lace 10 of the present invention may be seen. It is to be understood that the proportion and size of the stitching and the like has been slightly exaggerated for clarity purposes only. Additionally, although a particular design is shown, an infinite variety of patterns can and may be made without departing from the spirit and scope of the present invention.

It is to be understood that although many methods of manufacturing embroidery may be acceptable, in the preferred embodiment of the present invention a single or multi-head Schiffli embroidering machine (not shown) is preferred. A description of Schiffli embroidery is found in U.S. Pat. No. 4,788,922 to Clarius which is incorporated herein by reference. In this type of embroidery a needle or front yarn is used and therefore constructs a first layer while a bobbin or back yarn (not shown) is used to attach the front yarn to a base material. The fabric comprising the front thread which is to be sewn onto the base material is threaded through the needle eye on the front of the Schiffli loom. This thereby forms the top or front yarn of the embroidery, while the shuttle on the back of the loom is loaded with a cotton, nylon or other suitable yarn called the bobbin 65 or back thread. During manufacturing, as the needle penetrates the fabric it is pumped twice at the back of its stroke thereby causing the needle to form a small loop. Contemporaneously, the shuttle moves upwards pass-

ing through the loop thus forming a stitch. The bobbin on the back thereafter pulls the needle yarn to the back of the fabric and thereby secures the front material to the base material as to form an embroidery or embroidered lace.

Accordingly, shown generally at 10 is a doubleembroidered design for forming lace as envisioned by the present invention. More particularly, yarn borders, e.g. cotton or rayon, 12, 16 and cotton yarn design 14 comprise a second embroidered design which is over- 10 laid onto a first embroidered design 18 which is a contrasting or complimentary yarn. In the preferred embodiment of the present invention, the second embroidered design 12, 14, 16 is of any suitable color, quality or type of material which will aesthetically coordinate 15 with first embroidered design 18.

First embroidered design 18 preferably comprises a metallic, shiny or lustrous type of yarn, e.g. silver, gold. "mother-of-pearl" (pearlescent) (hereinafter referred to as lustrous) which has been found to pleasingly contrast with the non-metallic type varn, i.e. second embroidered design 12, 14, 16 which is a yarn. Therefore, the shiny embroidered design 18 is visible through portions of the top or second embroidered design in order to 25 create a contrasting look. It has also been found that the first embroidered design may be reversed thereby creating a still different contrasting look.

Referring now to FIGS. 2, 3 and 4, various phases of production of the present invention may be seen. In the preferred embodiment of the present invention, ground or base material 20 is soluble. Accordingly, it may be comprised of fabric or paper or any other suitable material which will dissolve or wash away once subjected to conventional removal techniques such as a bleach solu- 35 tion, hot water or the like. Therefore, once an embroidery is completed the base material 20 may be readily removed.

Sewn directly onto base material 20 is first embroidered design 18 which forms a background design and 40 preferably comprises a lustrous type of yarn.

Once a first embroidery is run through a Schiffli machine, the second and subsequent embroidered design are thereafter run through another or the same Schiffli machine in successive or sequential steps in 45 order to form overlays. Therefore, a plurality of Schiffli machines may be utilized or the same machine may be used.

When the first embroidered design 18 is embroidered onto base material 20, a second yarn such as cotton 12, 50 14 or 16 is embroidered directly on top of the first embroidered design 18. It is to be understood that a plurality of embroidered design may be utilized. Additionally, a plurality of patterns may be utilized on the same base material.

Referring now to FIGS. 5 and 6, cross-section and side views respectively of FIGS. 4 and 1 may be seen. Here, FIG. 5 illustrates the embroidered pattern with the base material 20 in place. FIG. 6 shows the same pattern with the base material 20 having been previ- 60 solving the base material. ously removed by dissolving or other suitable means.

It is to be understood that many variations of the present invention may be practiced without departing from the spirit and scope of the present invention. For example, other types of embroidery machines may be utilized or different types of base materials such as, adhesive styles may be utilized thereby allowing the double embroidery to be adhesively attached to a garment.

Having thus described the present invention in detail. it is to be understood that the foregoing description is not intended to limit the spirit and scope thereof. What is desired to be protected by letters patent is set forth in the pending claims.

I claim:

- 1. A Schiffli embroidered fabric, comprising:
- a base material;
- a first Schiffli embroidered design, embroidered onto the base material, the embroidered design comprising a metallic yarn selected from the group consisting of gold, silver, and pearlescent; and
- a second Schiffli embroidered design overlaying, at least in part, the first embroidered design, and embroidered onto the base material and the first embroidered design, the second design comprising a second yarn.
- wherein a portion of the metallic yarn is visible through a portion of the second embroidered design.
- 2. The embroidered fabric of claim 1, wherein the 30 base material is soluble.
 - 3. A Schiffli embroidered fabric, comprising:
 - a first Schiffli embroidered design, the embroidered design comprising a metallic yarn selected from the group consisting of gold, silver, and pearlescent;
 - a second Schiffli embroidered design overlaying at least in part, the first embroidered design, and embroidered on to the first embroidered design, the second design comprising a second yarn.
 - wherein a portion of the lustrous yarn is visible through a portion of the second embroidered design.
 - 4. A method of manufacturing a Schiffli embroidered fabric, comprising the steps of:
 - (a) embroidering on to a base material a first Schiffli embroidered design comprising a metallic yarn selected from the group consisting of gold, silver, and pearlescent; and
 - (b) embroidering on to the base material and the first embroidered design, a second Schiffli embroidered design, the second embroidered design overlaying at least in part the first embroidered design and comprising a second yarn,
 - wherein a portion of the metallic yarn is visible through a portion of the second embroidered de-
 - 5. The method of claim 4, wherein the base material is soluble.
- 6. The method of claim 5, further comprising dis-

55